# LETTER TO INVESTORS 2010/11



Solid and profitable growth: sales volume +7.2% EBIT +15.3%<sup>1</sup> net profit +19.8%<sup>1</sup>


Main growth drivers:
Emerging markets,
Gourmet and
strategic partnerships

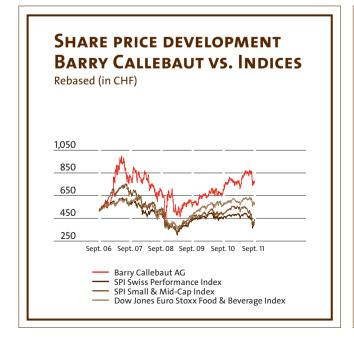
New strategic pillar "Sustainable Cocoa"

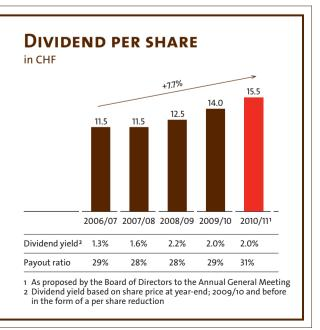
Financial targets confirmed<sup>2</sup>

# BARRY Callebaut at a glance

Barry Callebaut is organized into different regions: Region Europe (incl. Western and Eastern Europe), Region Americas and Region Asia-Pacific. The globally managed Global Sourcing & Cocoa business is reported as a separate segment like a Region. There are three different Product Groups: Cocoa Products, Food Manufacturers Products and Gourmet & Specialties Products.







# **KEY FIGURES BARRY CALLEBAUT GROUP**

Barry Callebaut Letter to Investors 2010/11

#### **Key figures Barry Callebaut Group**

for the fiscal year ended August 31,				2010/11	2009/10 <sup>1</sup>
		Chang	e (%)		
		in local currencies	in reporting currency		
Consolidated Income Statement	······································	······································			
Sales volume	Tonnes		7.2%	1,296,438	1,209,654
Sales revenue	CHF m	13.3%	0.7%	4,554.4	4,524.5
Gross profit	CHF m	11.4%	1.5%	659.0	649.5
EBITDA <sup>2</sup>	CHF m	14.3%	4.2%	432.1	414.6
Operating profit (EBIT)	CHF m	15.3%	5.7%	360.6	341.1
Net profit from continuing operations <sup>3</sup>	CHF m	19.8%	9.0%	258.9	237.5
Net profit for the year	CHF m	(22.0%)	(29.8%)	176.8	251.7
Cash flow <sup>4</sup>	CHF m		(1.6%)	450.7	457.8
EBIT per tonne <sup>5</sup>	CHF	7.6%	(1.4%)	278.1	282.0
as of	······································	•••••••••••••••••••••••••••••••••••••••		August 31, 2011	August 31, 2010
Consolidated Balance Sheet	•••••••••••••••••••••••••••••••••••••••	•			
Total assets	CHF m	•	(8.6%)	3,263.1	3,570.8
Net working capital <sup>6</sup>	CHF m		(8.0%)	888.1	964.9
Non-current assets	CHF m	***************************************	(14.0%)	1,208.4	1,405.8
Net debt	CHF m	•	(9.3%)	789.8	870.8
Shareholders' equity <sup>7</sup>	CHF m		(6.5%)	1,217.1	1,302.3
Ratios	······································	•••••••••••••••••••••••••••••••••••••••			
Economic value added (EVA)	CHF m	•	5.8%	156.2	147.7
Return on invested capital (ROIC)	%	•	4.5%	15.5%	14.8%
Return on equity (ROE)	%		4.9%	20.6%	19.6%
Debt to equity ratio	%		(2.9%)	64.9%	66.9%
Shares	······································	······································			
Share price end of reporting period	CHF		8.8%	765.0	703.0
EBIT per share <sup>8</sup>	CHF	•	5.8%	69.8	66.0
Basic earnings per share <sup>9</sup>	CHF	•	9.7%	50.3	45.9
Cash earnings per share <sup>10</sup>	CHF	•	(1.5%)	87.3	88.6
Payout per share"	CHF		10.7%	15.5	14.0
Other	······································	••••••••••••			
Employees				5,972	7,550

- 1 Due to the discontinuation of the European Consumer Products business certain comparatives related to the Income Statement have been restated to conform with the current period's presentation. Balance Sheet and Cash Flow Statement related values incl. key figures based on those and the number of employees have not been restated
- 2 EBIT+depreciation of property, plant and equipment+amortization of intangibles (all excluding discontinued operations)
- 3 Net profit from continuing operations (including non-controlling interest)
- 4 Operating cash flow before working capital changes
- EBIT/sales volume of the continuing operations
- 6 Includes current assets and liabilities related to commercial activities and current provisions
- Total equity attributable to the shareholders of the parent company
- 8 Based on EBIT/basic shares outstanding
- 9 Based on the net profit for the year attributable to the shareholders of the parent company excl. net result from discontinued
- Sased on the net proint for the year attributable to the snareholders of the parent company excl. net result from disconting operations/basic shares outstanding
   Operating cash flow before working capital changes/basic shares outstanding
   2010/11 dividend out of paid in capital reserves as proposed by the Board of Directors to the Annual General Meeting;
   2009/10 par value reduction instead of a dividend

#### **EDITORIAL**

Barry Callebaut Letter to Investors 2010/11

#### **DEAR SHAREHOLDERS**



Andreas Jacobs
Chairman of the Board



Juergen Steinemann Chief Executive Officer

We saw another year where we delivered on our targets. Despite market conditions that were increasingly challenging in the second half of this fiscal year, we were able to grow more than twice as fast as the global chocolate market<sup>1</sup> with sales volume up 7.2%. All our Regions and Product Groups contributed to this top-line growth. Sales revenue rose strongly by 13.3% in local currencies. Operating profit (EBIT) significantly increased by 15.3% in local currencies. As we want to share this good result with you, our dear shareholders, the Board of Directors propose to the Annual General Meeting of Shareholders an increase of the dividend by 10.7% to CHF 15.50.

Our positive results are even more impressive given the recent crisis situation in Côte d'Ivoire, where, due to political conflicts following the presidential elections, cocoa and semi-finished products couldn't leave the country from January until the end of April 2011. We are extremely proud of how our local colleagues handled the crisis. With the tireless help of our Global Sourcing & Cocoa team and thanks to our worldwide network we were able to honor all customer contracts.

This year was marked by several milestones: After the sale of our European Consumer Products business, Stollwerck, our Group is now – in line with earlier announcements – focusing on its core business serving the food industry and the Gourmet business, consisting of artisans and other professional users of chocolate. With the sale of Stollwerck to the Belgian Baronie Group, we believe we found a very good new home for our former colleagues. At the same time, these colleagues became an outsourcing partner through a long-term supply agreement: We supply the new owner with liquid chocolate as well as with cocoa beans and semi-finished products. We are also very proud of the signing of a long-term global master product agreement with Kraft Foods at the very beginning of this fiscal year. Furthermore, we expanded our supply agreement with Hershey. After securing our first outsourcing volumes with Hershey in 2007, we couldn't receive a better compliment. In addition, we closed a new outsourcing agreement with Chocolates Turín in Mexico, including the acquisition of a chocolate production facility in Toluca, further enhancing our presence in the promising Mexican market.

<sup>1</sup> The global chocolate market grew by 3.1% per annum in volume. Source: Nielsen, September 2010–August 2011

#### **EDITORIAL**

Barry Callebaut Letter to Investors 2010/11

Consumer demand for chocolate in general and for responsibly grown cocoa is on the rise – the average long-term growth rate of the world chocolate consumption is 2-3% per annum. Although, we just saw a bumper crop in season 2010/11, we expect significant challenges ahead in securing sufficient supplies of high quality, responsibly grown cocoa to meet future chocolate demand. Our answer to this dilemma is the addition of a new, fourth strategic pillar "Sustainable Cocoa" to our current three pillars of Expansion, Innovation, and Cost Leadership. Sustainable Cocoa stands for more volumes and better quality, aiming to secure our future growth ambitions. With this we will also scale up our certified volumes. In order to get this done, we have launched a dedicated initiative that consists of three action areas: Improving Farmer Practices with so-called vield enhancement services, Farmer Education through the set-up and implementation of an education curriculum for secondary schools and Farmer Health to improve the livelihood of farmer communities with which we work directly. Additionally, we will increase our activities with the installation of various Farmer Academies and the implementation of a series of showcase farms.

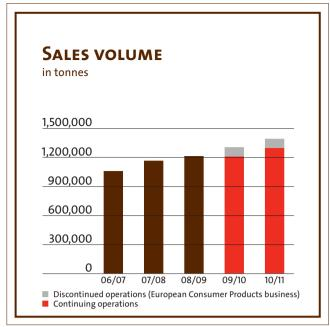
For the fiscal year ahead of us, our main focus is on the successful implementation of the recently gained outsourcing and long-term partnership agreements as well as on the completion of the measures to support the acceleration of the growth of our Gourmet & Specialties Products business. After the sale of our European Consumer Products business, we will continue to work on simplifying organizational structures in order to further gain speed and become more efficient and customer-focused. Recently, we worked out a new growth strategy for Region Asia-Pacific, defining the next steps in this growth region. In fiscal year 2011/12, we will implement it and start a similar process focusing on Eastern Europe. Last but not least, we are keeping the pace of our R&D organization. Against this background, we remain confident that we will achieve our mid-term financial goals and are therefore confirming our guidance.<sup>1</sup>

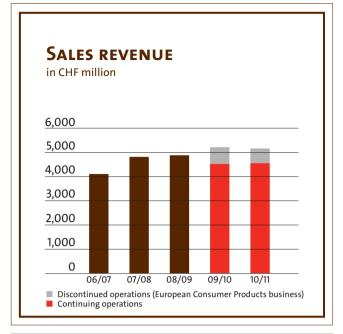
November 10, 2011

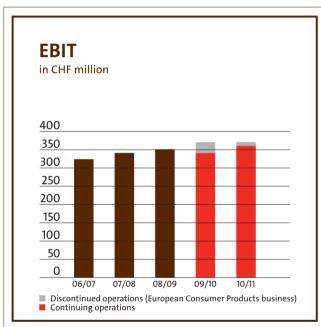
Andreas Jacobs
Chairman of the Board

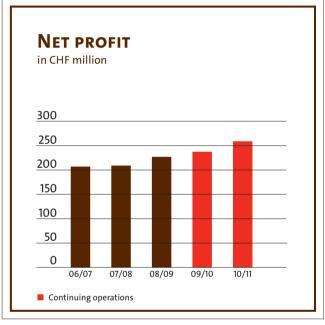
Juergen Steinemann Chief Executive Officer

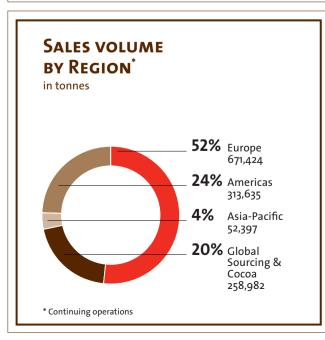
<sup>1</sup> Four-year growth targets for 2009/10–2012/13: On average 6–8% volume growth and average EBIT growth in local currencies at least in line with volume growth – barring any unforeseen events

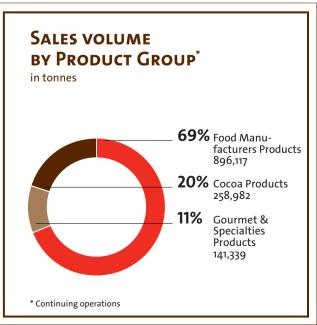












# **KEY FIGURES BY REGION AND PRODUCT GROUP**

Barry Callebaut Letter to Investors 2010/11

# Key figures by Region and Product Group – from continuing operations

for the fiscal year ended August 31,	<u> </u>			2010/11	2009/10
	Change (%)			2010/11	2005/10
		in local currencies	in reporting currency		
By Region					
Europe					
Sales volume	Tonnes		1.8%	671,424	659,331
Sales revenue	CHF m	7.5%	(5.3%)	2,241.3	2,366.9
EBITDA	CHF m	10.6%	2.5%	272.5	265.8
EBIT	CHF m	10.0%	2.6%	243.0	236.8
Americas					
Sales volume	Tonnes		8.2%	313,635	289,970
Sales revenue	CHF m	13.8%	(0.9%)	978.9	987.6
EBITDA	CHF m	(10.2%)	(18.7%)	85.4	105.0
EBIT	CHF m	(11.6%)	(19.5%)	71.9	89.3
Asia-Pacific					
Sales volume	Tonnes		10.4%	52,397	47,466
Sales revenue	CHF m	15.3%	6.9%	221.9	207.5
EBITDA	CHF m	26.4%	16.9%	29.8	25.5
EBIT	CHF m	33.0%	22.7%	24.9	20.3
Global Sourcing & Cocoa					
Sales volume	Tonnes		21.7%	258,982	212,886
Sales revenue	CHF m	26.5%	15.6%	1,112.3	962.5
EBITDA	CHF m	46.0%	30.3%	98.0	75.2
EBIT	CHF m	57.2%	40.6%	76.6	54.5
By Product Group					
Sales volume	· · · · · · · · · · · · · · · · · · ·		······································		
Cocoa Products	Tonnes		21.7%	258,982	212,886
Food Manufacturer Products	Tonnes		3.8%	896,117	863,720
Gourmet & Specialties Products	Tonnes		6.2%	141,339	133,048
Sales revenue					
Cocoa Products	CHF m	26.5%	15.6%	1,112.3	962.5
Food Manufacturer Products	CHF m	8.6%	(4.4%)	2,728.3	2,854.4
Gourmet & Specialties Products	CHF m	13.9%	0.9%	713.8	707.6

<sup>1</sup> Due to the discontinuation of the European Consumer Products business, certain comparatives have been restated to conform with the current period's presentation

#### **HIGHLIGHTS**

Barry Callebaut Letter to Investors 2010/11

# This fiscal year was marked by milestones that set the stage for superior performance and growth in the future.

#### September 2010

Barry Callebaut signed a long-term global supply agreement with Kraft Foods Inc., making Barry Callebaut the key cocoa and industrial chocolate supplier to the world's second largest food company.

#### April 2011

Barry Callebaut launched an extensive agronomic research program in Malaysia aimed at developing new cocoa cultivation techniques.

Barry Callebaut acquired the remaining 40% stake in Barry Callebaut Malaysia Sdn Bhd, formerly operating under the name of KLK Cocoa.

#### May 2011

The Hershey Company, North America's leading manufacturer of chocolate and confectionery products, awarded Barry Callebaut with additional volume on a long-term basis, expanding the agreement signed in 2007.

Moody's Investor Service assigned a Baa3 corporate rating to Barry Callebaut, up from Ba1. The rating's outlook is stable.

#### June 2011

Barry Callebaut successfully placed a long-term bond and renewed and amended the terms and conditions of its existing long-term revolving credit facility.

Barry Callebaut signed a long-term outsourcing agreement with Mexican Chocolates Turín, and acquired a production facility from Turín. At the same time, Turín was appointed for the distribution of Barry Callebaut's global Gourmet brands Cacao Barry® and Callebaut® in Mexico.

#### July 2011

Barry Callebaut sold its European Consumer Products business to the Belgian Baronie Group. The transaction includes a long-term supply agreement for the delivery of liquid chocolate, cocoa and semi-finished products to the Baronie Group.

# **5-YEAR OVERVIEW**

Barry Callebaut Letter to Investors 2010/11

#### **Key Figures Barry Callebaut Group**

	CA	GR (%) <sup>15</sup>	2010/11	2009/1016	2008/09	2007/08	2006/07
Consolidated Income Statement	······			······································	·····	·····	
Sales volume	Tonnes	5.2%	1,296,438	1,209,654	1,213,610	1,166,007	1,059,200
Sales revenue	CHF m	2.6%	4,554.4	4,524.5	4,880.2	4,815.4	4,106.8
EBITDA¹	CHF m	0.3%	432.1	414.6	456.1	443.7	427.1
Operating profit (EBIT)	CHF m	2.7%	360.6	341.1	350.8	341.1	324.0
Net profit from continuing operations <sup>2</sup>	CHF m	5.7%	258.9	237.5	226.9	209.1	207.0
Net profit for the year	CHF m	9.2%	176.8	251.7	226.9	205.5	124.1
Cash flow <sup>3</sup>	CHF m	2.6%	450.7	457.8	418.1	434.3	406.8
EBIT/sales revenue	%	0.1%	7.9%	7.5%	7.2%	7.1%	7.9%
EBIT per tonne	CHF	(2.4%)	278.1	282.0	289.1	292.5	305.9
Consolidated Balance Sheet							
Total assets	CHF m	0.6%	3,263.1	3,570.8	3,514.8	3,729.5	3,186.7
Net working capital <sup>4</sup>	CHF m	0.1%	888.1	964.9	1,010.1	1,037.1	883.9
Non-current assets	CHF m	(0.1%)	1,208.4	1,405.8	1,432.2	1,423.7	1,211.3
Net debt	CHF m	(4.0%)	789.8	870.8	942.7	1,041.2	930.2
Shareholders' equity <sup>5</sup>	CHF m	3.5%	1,217.1	1,302.3	1,255.6	1,175.9	1,059.1
Capital expenditure <sup>6</sup>	CHF m	(1.4%)	144.6	145.1	144.4	249.9	153.1
Ratios							
Economic Value Added (EVA)	CHF m	6.2%	156.2	147.7	129.9	126.3	122.9
Return on invested capital (ROIC) <sup>7</sup>	%	2.0%	15.5%	14.8%	13.9%	14.0%	14.3%
Return on equity (ROE)	%	1.3%	20.6%	19.6%	18.1%	17.7%	19.5%
Debt to equity ratio	%	(7.3%)	64.9%	66.9%	75.1%	88.5%	87.8%
Solvency ratio <sup>8</sup>	%	2.9%	37.3%	36.5%	35.7%	31.5%	33.2%
Interest coverage ratio9		3.7%	5.9	5.8	5.0	4.8	5.1
Net debt/EBITDA		(4.7%)	1.8	2.1	2.1	2.3	2.2
Capital expenditure/sales revenue	%	(3.8%)	3.2%	3.2%	3.0%	5.2%	3.7%
Shares							
Share price at fiscal year-end	CHF	(3.2%)	765	703	574	724	873
EBIT per share¹º	CHF	2.7%	69.8	66.0	67.8	66.0	62.7
Basic earnings per share <sup>11</sup>	CHF	5.8%	50.3	45.9	44.0	40.4	40.2
Cash earnings per share12	CHF	2.6%	87.3	88.6	81.1	83.9	78.6
Payout per share <sup>13</sup>	CHF	7.7%	15.5	14.0	12.5	11.5	11.5
Payout ratio	%	1.9%	31%	29%	28%	28%	29%
Price-earnings ratio at year-end14		(8.5%)	15.2	15.3	13.0	17.9	21.7
Market capitalization at year-end	CHF m	(3.2%)	3,955.1	3,631.9	2,967.6	3,743.1	4,510.8
Number of shares issued		0.0%	5,170,000	5,170,000	5,170,000	5,170,000	5,170,000
Total capital repayment	CHF m	7.5%	72.4	64.6	59.5	59.5	54.3
Other							
Employees		(5.8%)	5,972	7,550	7,525	7,281	7,592
Beans processed	Tonnes	5.0%	537,811	569,875	541,847	471,149	442,378
Chocolate & compound production	Tonnes	3.6%	1,020,381	954,073	971,951	947,387	885,372

- 1 EBIT + depreciation of property, plant and equipment + amortization of intangible assets (for 2009/10 and 2010/11 excluding discontinued operations)
- 2 Net profit from continuing operations (including non-controlling interest)
- 3 Operating cash flow before working capital changes
- 4 Includes current assets and liabilities related to commercial activities and current provisions
- 5 Total equity attributable to the shareholders of the parent company
- Capital expenditure for property, plant and equipment and intangible assets (excl. acquisitions)
- 7 EBIT x (1-effective tax rate)/average capital employed
- 8 Total equity attributable to the shareholders of the parent company/total assets
- 9 EBITDA/net financial expense
- 10 Based on EBIT/basic shares outstanding

- 11 Based on the net profit for the year attributable to the shareholders of the parent company excluding the net result from discontinued operations/basic shares outstanding
- 12 Operating cash flow before working capital changes/basic shares outstanding
- 13 2010/11 dividend out of paid in capital reserves as proposed by the Board of Directors to the Annual General Meeting; 2009/10 and before par value reduction instead of a dividend
- 14 Share price at year-end/basic earnings per share
- 15 Compound annual growth rate for the 5-year period
- 16 Due to the discontinuation of the European Consumer Products business certain comparatives related to the Income Statement have been restated to conform with the current period's presentation. Balance Sheet and Cash Flow Statement related values incl. key figures based on those and the number of employees have not been restated. No restatements were made for any year prior to 2009/10

### **STRATEGY**

Barry Callebaut Letter to Investors 2010/11

# The ambitious growth strategy of Barry Callebaut is based on four pillars:



Expansion

# **Expansion**

Barry Callebaut intends to accelerate the growth of its Gourmet business. With regard to the industrial customers, the company wants to strengthen its position in the main markets of Western Europe and North America. In emerging markets like Russia, China, Poland, Mexico and Brazil, Barry Callebaut aims to develop their full potential. Lastly, the company will carefully evaluate how to enter other emerging markets. Implementing existing outsourcing volumes and strategic partnerships as well as securing further outsourcing deals with regional and local food manufacturers will remain an essential part of the business strategy.



Innovation

#### Innovation

Barry Callebaut is recognized as the reference for innovation in the chocolate industry. Dedicated R&D teams around the world focus on two different areas: Fundamental research into preserving the health properties of the cocoa bean and pro-active R&D leading to cutting-edge cocoa and chocolate products. The applied R&D teams, on the other hand, support customers to improve their products and recipes as well as their production processes on their own production lines. In total, Barry Callebaut manages about 2,000 R&D projects, runs almost 7,600 trials and conducts more than 400 technical visits with its customers every year.



Cost Leadership

#### **Cost Leadership**

Cost Leadership is an important reason why for example international customers outsource their chocolate production to Barry Callebaut. The company is continuously improving its operational efficiency by upgrading the technology and achieving higher scale effects through better capacity utilization, by optimizing product flows, logistics and inventory management, as well as by reducing energy consumption and lowering fixed costs. In total, manufacturing costs per tonne in fiscal year 2010/11 were reduced by 2.2% on a like-for-like basis (in local currencies).



Sustainable Cocoa

#### **Sustainable Cocoa**

Securing sufficient supplies of quality-grade, responsibly grown cocoa to meet the specific requirements of its customers is a critical challenge for Barry Callebaut. Sustainable Cocoa stands for more volumes and better quality cocoa, aiming to secure the company's future growth ambitions and scaling up its certified cocoa volumes. Sustainable Cocoa consists mainly of three action areas: Improving Farmer Practices with so-called yield enhancement services, Farmer Education through an education curriculum for schools and Farmer Health. All this is aiming to improve the livelihood of farmer communities with which we work directly.

#### VISION AND VALUES

Barry Callebaut Letter to Investors 2010/11

#### **Our vision**

Barry Callebaut is the heart and engine of the chocolate industry.

Our goal is to be No. 1 in all attractive customer segments and in all major world markets.

Our heritage and our knowledge of the chocolate business – from the cocoa bean to the finished chocolate product – make us the business partner of choice for the entire food industry, from individual artisans to industrial food manufacturers.

We seek to apply our constantly evolving expertise to helping our customers grow their businesses, and we are passionate about creating and bringing to market new, healthy products that taste good, delight all senses, and are fun to enjoy.

Our strength comes from the passion and expertise of our people for whom we strive to create an environment where learning and personal development is ongoing, entrepreneurship is encouraged, and creativity can flourish.

#### **Our values**

By anticipating market trends and investing time and effort to fully understand customer needs, we go to great lengths to provide products and solutions of superior value through a business partnership with every customer that is characterized by professionalism and mutual trust.

Our pride in what our company does inspires and motivates us to give our best at work. We are eager to learn about our business and to share our know-how and enthusiasm with others.

With the goal to create superior customer value, we constructively challenge the status quo and explore opportunities to innovate: new eating trends, new markets, new ideas for products and services, and new ways of doing business. We are willing to take controlled risks and are determined to persevere.

Whether in the field, on the shop floor or in administration – we are one team, sharing a common purpose and common goals. All members of this team actively engage in open communication and idea sharing and are committed to working together to achieve our common goals across the whole organization.

We show respect for our fellow team members and all our stakeholders and are honest, trustworthy, and open-minded in all our business activities and relationships. We live up to high ethical standards that promote fairness, equality, and diversity.

Passion

Entrepreneurship

Team spirit

Integrity

# **COMPANY HISTORY**

Barry Callebaut Letter to Investors 2010/11

Barry Callebaut, headquartered in Switzerland, resulted from the merger between Belgian chocolate producer Callebaut and French chocolate maker Cacao Barry in 1996. The merger combined Cacao Barry's know-how in procurement and initial processing of cocoa beans with Callebaut's extensive experience in producing and marketing chocolate products. Since 1998, Barry Callebaut has been listed on the SIX Swiss Exchange.

1999	Acquisition of Carma AG	2008	Acquisition of IBC, specialist
	in Switzerland		in decorations in Kortrijk-Heule,
2002	Acquisition of the Stollwerck		Belgium
	Group in Germany	2008	Outsourcing agreement with
2003	Acquisition of Dutch Group		Morinaga in Japan and start of
	Graverboom B.V.		production in new factory
	(including Luijckx B.V.)	2009	Opening of a chocolate factory
2003	Acquisition of Brach's Confec-		in Monterrey, Mexico
	tions Holding, Inc. in the U.S.	2009	Sale of Van Houten Singapore
2004	Acquisition of the vending mix		consumer business to Hershey's
	business of AM Foods in Sweden	2009	Distribution agreement signed
2005	Opening of a chocolate factory		with Bunge Alimentos in Brazil
	in California, U.S.	2009	Acquisition of Danish vending
2007	Opening of a chocolate factory		mix company Eurogran
	in Chekhov, Russia	2009	Acquisition of Spanish chocolate
2007	Divestment of Brach's		maker Chocovic, S.A.
	Confections Holding, Inc.	2010	Opening of a chocolate factory
	in the U.S.		in Extrema, Brazil
2007	Signing of major outsourcing	2010	Signing of a major outsourcing
	contracts with Nestlé,		contract with Kraft Foods Inc.
	Hershey and Cadbury	2011	Acquisition of remaining
2007	Acquisition of a cocoa factory		40% stake in Barry Callebaut
	in Pennsylvania, U.S.		Malaysia Sdn Bhd, formerly
2008	Opening of a chocolate factory		KLK Cocoa
	in Suzhou, China	2011	Expansion of the existing
2008	Acquisition of a 49% stake		supply and innovation
	in Biolands, Tanzania		agreement with Hershey
2008	Acquisition of a 60% stake	2011	Signing of a long-term
	in KLK Cocoa in Malaysia		outsourcing agreement with
2008	Opening of a sales office		Chocolates Turín, Mexico
	and Chocolate Academy in	2011	Sale of European Consumer
	Mumbai, India		Products business to
2008	Opening of four Chocolate		Belgian Baronie Group
	Academies in Suzhou, China;		
	Zundert, the Netherlands;		
	Chekhov, Russia,		
	and Chicago, U.S.		

#### **INFORMATION**

Barry Callebaut Letter to Investors 2010/11

#### Contacts

#### **Barry Callebaut head office**

Barry Callebaut AG West-Park Pfingstweidstrasse 60 8005 Zurich, Switzerland Phone +41 43 204 04 04 Fax +41 43 204 04 00 www.barry-callebaut.com

#### Investor Relations

Evelyn Nassar Head of Investor Relations Phone +41 43 204 04 23 Fax +41 43 204 04 19 investorrelations@ barry-callebaut.com

#### Media

Raphael Wermuth External Communications Manager Phone +41 43 204 04 58 Fax +41 43 204 04 00 media@barry-callebaut.com

#### Address changes

SIX SAG Aktienregister AG P.O. Box 4609 Olten, Switzerland Phone +41 62 311 61 11 Fax +41 62 311 61 12

#### **Financial Calendar**

#### December 8, 2011

Annual General Meeting 2010/11, Zurich

#### January 17, 2012

3-month key sales figures 2011/12

#### April 2, 2012

Half-year results 2011/12, Zurich

#### July 5, 2012

9-month key sales figures 2011/12

#### November 7, 2012

Full-year results 2011/12, Zurich

#### December 5, 2012

Annual General Meeting 2011/12, Zurich

# Forward-looking statement

Certain statements in this Letter to Investors regarding the business of Barry Callebaut are of a forward-looking nature and are therefore based on management's current assumptions about future developments. Such forward-looking statements are intended to be identified by words such as "believe," "estimate," "intend," "may," "will," "expect," "project" and similar expressions as they relate to the company. Forward-looking statements involve certain risks and uncertainties because they relate to future events. Actual results may vary materially from those targeted, expected or projected due to several factors. The factors that may affect Barry Callebaut's future financial results are discussed in the Annual Report 2010/11. Such factors are, among others, general economic conditions, foreign exchange fluctuations, competitive product and pricing pressures as well as changes in tax regimes and regulatory developments. The reader is cautioned to not unduly rely on these forward-looking statements that are accurate only as of today, November 10, 2011. Barry Callebaut does not undertake to publish any update or revision of any forward-looking statements.

## Imprint

#### Publisher Barry Cal

Barry Callebaut AG West-Park Pfingstweidstrasse 60 8005 Zurich Switzerland

# Conception / Design

hilda design matters, Zurich, Switzerland

# Photography Marcel Van Coi

Marcel Van Coile, Zemst, Belgium

DAS BILD, Zurich, Switzerland

#### Prepress / Print

Linkgroup, Zurich, Switzerland

This Letter to Investors is published in **German** and **English.** 

This Letter to Investors is printed on FSC-certified paper.



Printed by Linkgroup without impacting the climate.

