

Barry Callebaut

Analysts Conference – Half-year results 2011/12

April 2, 2012

Meine Ideen und Callebart





Cautionary note



Certain statements in this presentation regarding the business of Barry Callebaut are of a forward-looking nature and are therefore based on management's current assumptions about future developments. Such forward-looking statements are intended to be identified by words such as "believe," "estimate," "intend," "may," "will," "expect," and "project" and similar expressions as they relate to the company. Forward-looking statements involve certain risks and uncertainties because they relate to future events.

Actual results may vary materially from those targeted, expected or projected due to several factors. The factors that may affect Barry Callebaut's future financial results are discussed in the Half Year Report 2011/12. Such factors are, among others, general economic conditions, foreign exchange fluctuations, competitive product and pricing pressures as well as changes in tax regimes and regulatory developments. The reader is cautioned to not unduly rely on these forward-looking statements that are accurate only as of today, April 2, 2012. Barry Callebaut does not undertake to publish any update or revision of any forward-looking statements.

Agenda



- ► Highlights HY 2011/12
- Financial and operational performance
- Strategy & Outlook
- Q & A

Half-year results 2011/12



Accelerated top-line growth, investing in the future

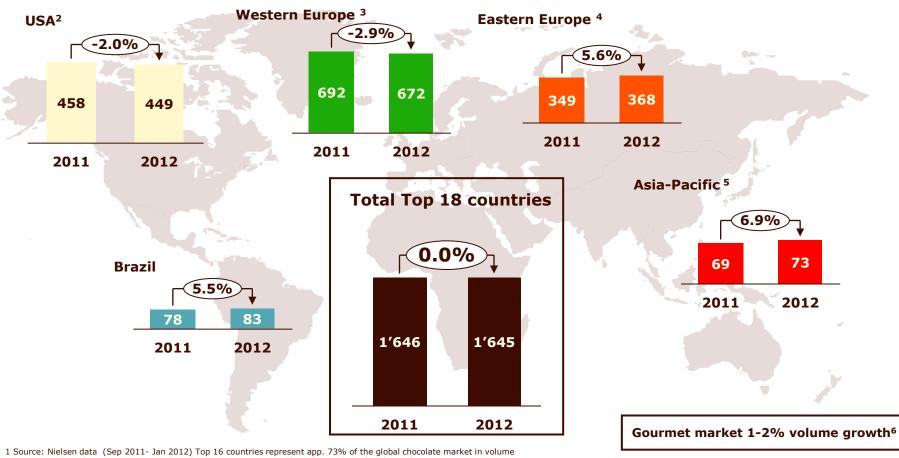
- ► Sales volume up +6.7%; Sales revenue +10.4% in local currencies
- Growth across all Regions and Product Groups: particularly strong in Americas, Eastern Europe and Asia as well as in Specialty products
- Investing in future growth (investments in structures, ramp-up of outsourcing deals, investments in Gourmet, factory expansions, as well as investments in «Sustainable Cocoa»)
- ▶ EBIT declined 5.5% in local currencies (-12.5% in CHF)
- ► Net profit from continuing operations CHF 121.8 mn (-11.3% in local currencies)





Global chocolate confectionery volume was flat, Gourmet grew between 1-2%

5 Months Sep-Jan 2012 (in 1,000 tonnes)¹



² USA 3 months only 55% coverage and total volumes are estimated based on a share distribution by Euromonitor

³ Western Europe includes: Belgium, France, Germany, Italy, Netherlands, Spain, Switzerland, and UK

⁴ Eastern Europe includes: Russia, Ukraine, Poland, Turkey

⁵ Asia-Pacific includes: China, India, Indonesia and Japan

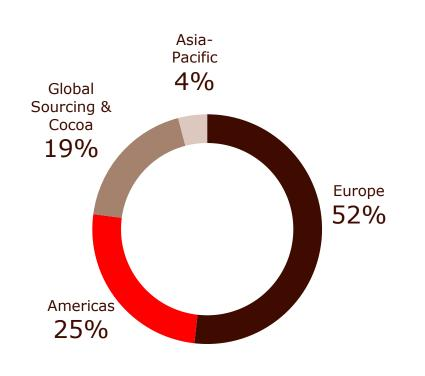
⁶ BC estimates - Gourmet team



Growth across all Regions and Product Groups

Sales Volume per Region - H1 2011/12

Six months volume growth vs. prior year



Europe	+3.0%
Americas	+18.6%
Asia-Pacific	+7.9%
Global Sourcing & Cocoa	+2.9%
Food Manufacturers	+8.2%
Gourmet & Specialties	+4.3%

Highlights first six months – H1 2011/12

Further steps along our strategic direction





Closing of the divestiture of our European consumer business

September 2011



Joint Venture with P.T. Comextra Majora, building a new cocoa processing facility in Indonesia, and a long-term cocoa supply agreement

November 2011



Long-term outsourcing agreement with Group Bimbo of Mexico, leading baking company in the Americas

January 2012



Global long-term

partnership agreement with Unilever for cocoa and chocolate, doubling its current Unilever volumes

January 2012



Capacity extensions in different parts of the world (Asia, Africa, North America and Europe)

Sep 11 - Current



S&P upgrades Barry Callebaut to investment grade. From BB+ to BBBcredit rating. The rating's outlook is stable

December 2011

la Morella nuts

Acquisition of La Morella Nuts S.A., a Spanish specialist of nut-based ingredients

January 2012



Acquisition of Mona Lisa an American leader manufacturer of decorations

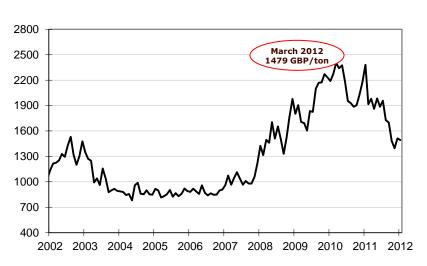
February 2012

Raw material price development

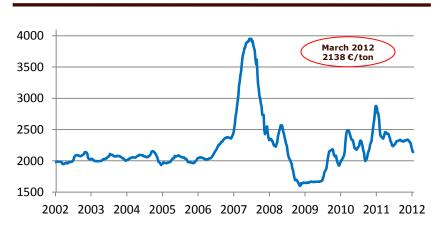
Raw materials down or sideways



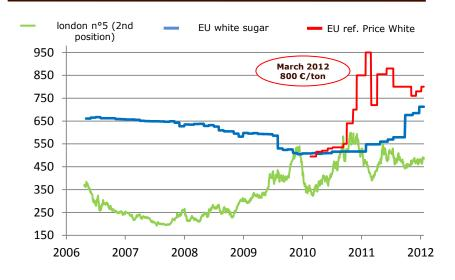
Cocoa bean price (GBP/tonne)



Skimmed milk powder price (EUR/tonne)



White Sugar average price (EUR/tonne)



- BC, through its "cost plus" model, passes on the cost of raw materials to customers (80% of our business)
- Cocoa price down 24% vs. 6 months ago, industry is well covered due to a bumper crop in 2010/11, good prospects for the 2011/12 mid crop
- Sugar price moved sideways. Good crops globally but stock levels are still rather low. No significant price decline to be expected in the EU
- Milk powder price down due to good production levels and slow consumption. Expectations are further down

Agenda



- ► Highlights HY 2011/12
- Financial and operational performance
- Strategy & Outlook
- Q & A



Key Figures H1 2011/12- from continuing operations Accelerated top-line growth, investing in the future

Six months - Sep 2011-Feb 2012

		Change in % In local currencies	Change in %	H1 2011/12	H1 2010/11 (restated)
Sales volume [in tonnes]			6.7%	699'058	655'065
Sales revenue [CHF m]		10.4%	3.0%	2'476.9	2'404.0
CH	HF per tonne	3.5%	-3.5%	3'543	3'670
Gross profit [CHF m]		2.9%	-3.9%	338.2	351.8
CF	HF per tonne	-3.6%	-9.9%	484	537
EBITDA [CHF m]		-2.4%	-9.5%	215.1	237.7
CH	HF per tonne	-8.5%	-15.2%	308	363
Operating profit (EBIT) [C	CHF m]	-5.5%	-12.5%	175.1	200.2
CH	HF per tonne	-11.4%	-18.0%	250	306

Note: Due to the discontinuation of the European Consumer Products business, comparatives have been restated to conform with the current period's presentation.

Region Europe



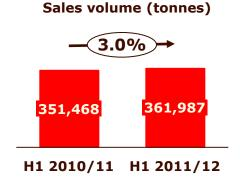
Volume rebound under challenging market conditions

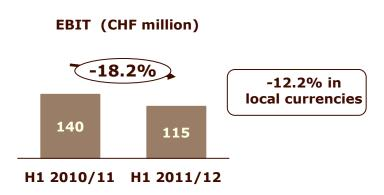
Europe

- Western Europe returned to positive growth rates in Q2, outperforming a market which declined -2.9%.
- Growth driven by strategic customers, as well as Specialties
- Eastern Europe showed double digit growth, both in FM and Gourmet



- Decline in profitability due to lower demand, mainly in South Europe combined with higher factory costs, supply chain and overhead inefficiencies and additional investments in Gourmet
- Readjustment of structures and processes in Western Europe through project «Spring»





Region Americas

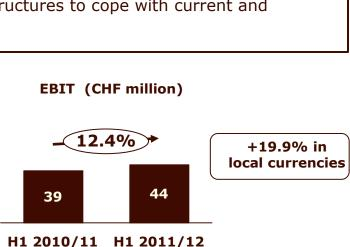


Strong performance, top and bottom-line

Americas

- Chocolate confectionery market in the US declined -2%;
 Brazil slowed down to 5.5%
- We maintained our growth momentum. In North America and Mexico, Corporate and National accounts, as well as Gourmet achieved a double-digit growth rate
- South America more than tripled in volume
- Positive volume and revenue development translated into an improved operating result
- We will continue to invest into manufacturing footprint and structures to cope with current and future growth





Region Asia-Pacific



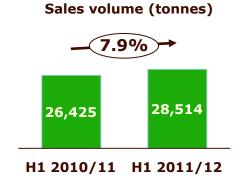
Accelerated growth with further potential

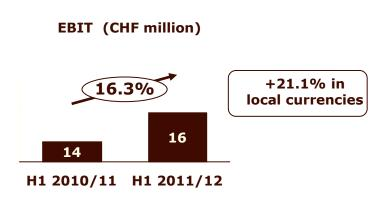
Asia- Pacific

- Good volume growth amid a strong market development
- Industrial sales accelerated in Q2 after capacity constraints limited opportunities earlier in the year
- Gourmet & Specialties Products business grew at double digit rates driven by the two global brands Callebaut and Cacao Barry



 Operating profit was positively influenced by volume growth, while improving margins, and by economies of scale





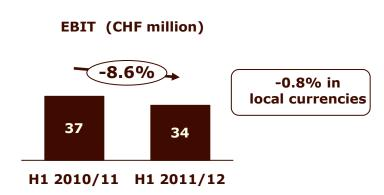


Global Sourcing & Cocoa Volume growth picking-up

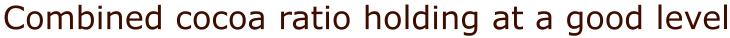
Global Sourcing & Cocoa

- Ongoing capacity expansions at existing factories and higher internal cocoa powder demand led to a decline in growth in our first quarter. Then, volume picked-up in Q2.
- Sales revenue went up by +17% in local currencies driven mainly by high cocoa powder prices.
- Higher factory and supply chain costs were off-set by better volumes and continued good combined cocoa ratio. Ivory Coast returned to normal performance.



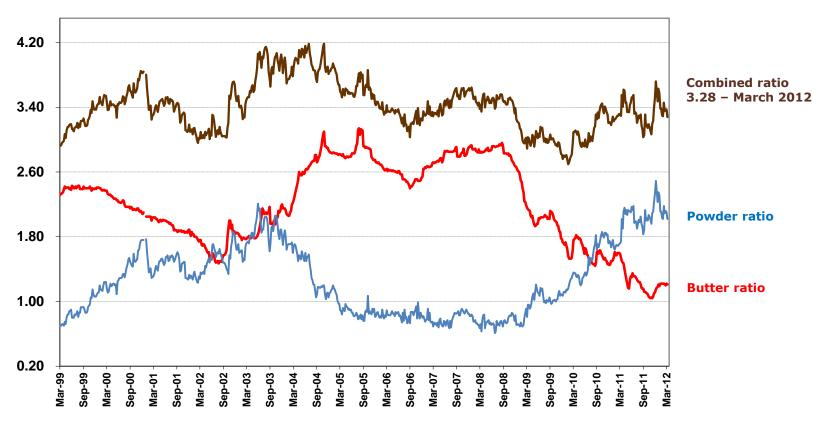


Cocoa processing activity





Cocoa powder-butter combined ratio* - European ratios 6 months forward against LIFFE



- Combined ratio holds, but expected to be under pressure. Butter ratios continue tend down (getting close to 1). Powder more resilient
- ▶ Low combined cocoa ratios = negative impact on BC cocoa (semi-finished products) business

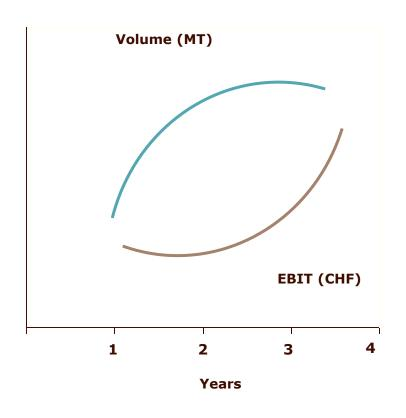




Future volume growth requires:

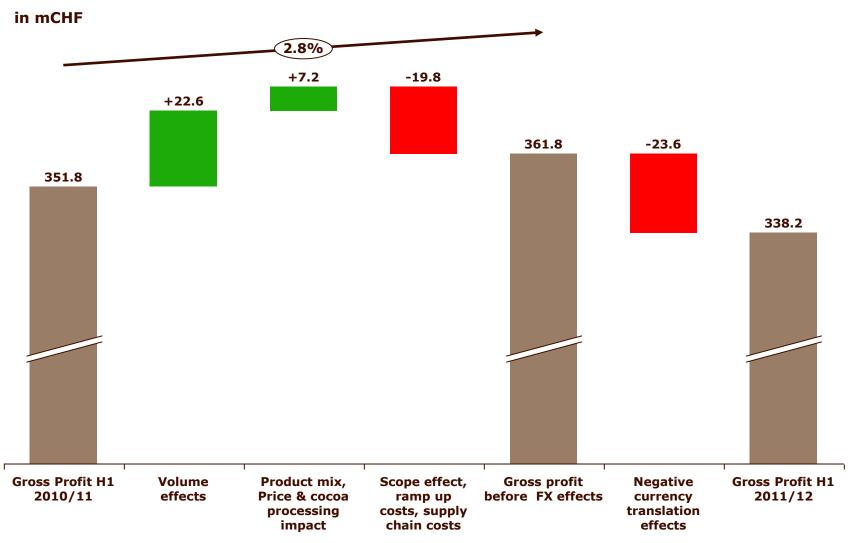
- Additional production capacity: lower utilization and higher fixed costs at the beginning
- Additional overhead, such as QA, planning and supply chain management, customer service, IT support, etc
- Ramp-up related costs: engineering teams, matching recipes, sensoring teams, customer audits, pilot & small batch runs, etc
- Additional sourcing costs, such as working capital ramp-up, additional handling costs, cocoa certification and traceability efforts

Investing cycle for future growth



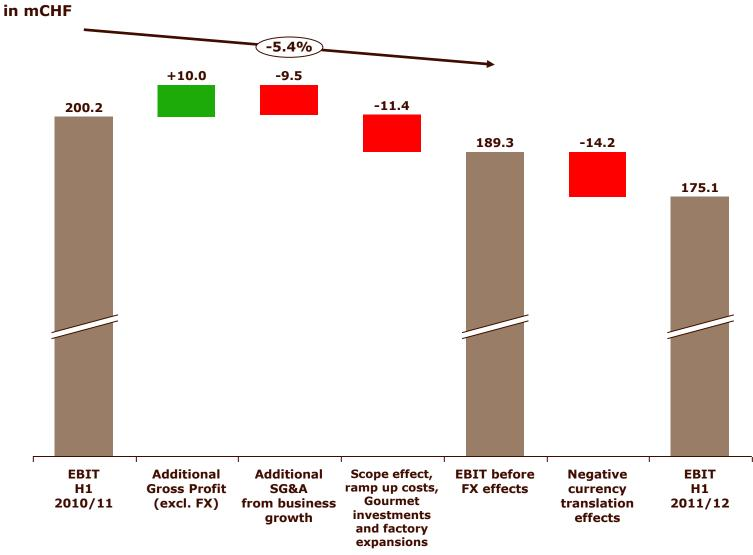


Gross Profit – February 2012 – from continuing operations First six months impacted by some inefficiencies and shaping the organization for future growth



EBIT – February 2012 – from continuing operations EBIT decline due to additional costs, investments in future growth and negative FX



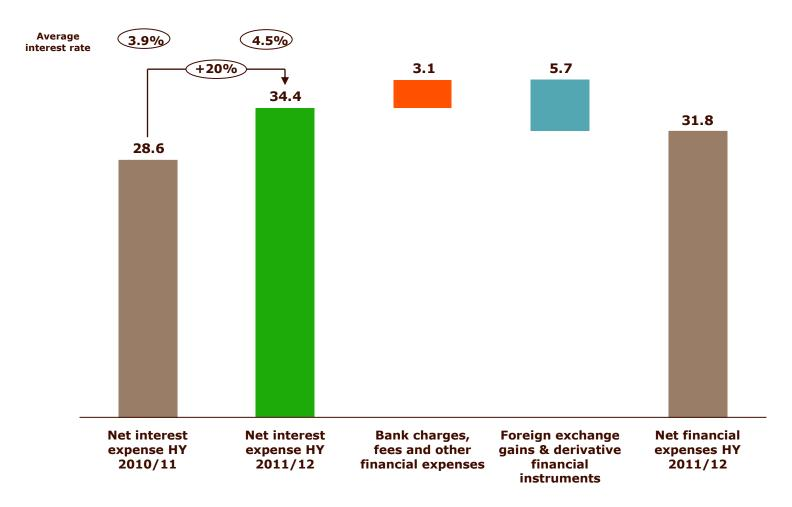


Net Financial Expenses



Higher financial expenses due to higher credit spreads from new bond

in mCHF - From continuing operations only



From EBIT to PAT



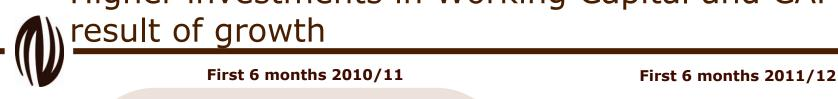
Net profit from continuing operations

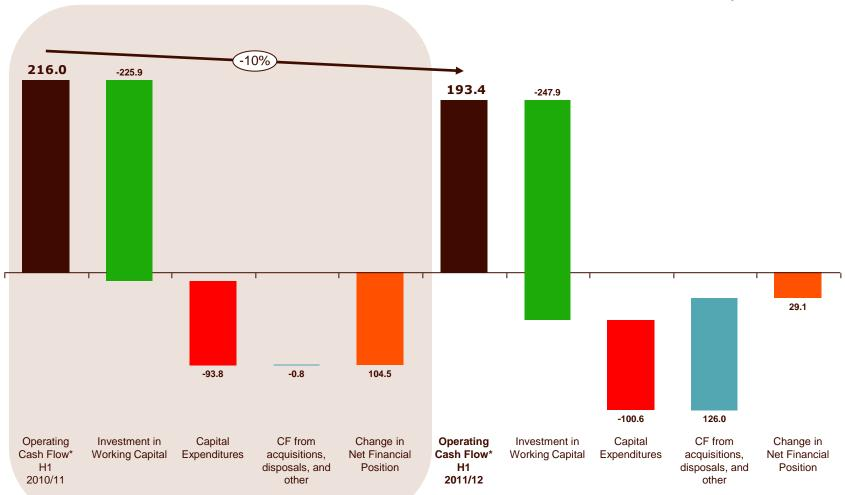
	Change in % In local currencies	Change in % CHF	H1 2011/12	H1 2010/11 (restated)
Operating profit (EBIT)	-5.5%	-12.5%	175.1	200.2
Financial items	-15.1%	-7.1%	(31.8)	(29.7)
Result from investments in associates and joint ventures [CHF m]			0.3	0.9
Profit before Taxes [CHF m]	-12.6%	-16.2%	143.6	171.4
Income taxes	-3.1%	4.4%	(21.8)	(22.8)
Tax rate [in %]			15.2%	13.3%
Net profit from continuing operations ¹ [CHF m]	-11.3%	-18.0%	121.8	148.6
Net result form discontinued operations			(31.7)	10.2
Net profit for period		-43.3%	90.1	158.8

¹ Net profit from continuing operations (including minorities)

Cash Flow

Higher investments in Working Capital and CAPEX as a





^{*} Before WC changes, after interest and tax

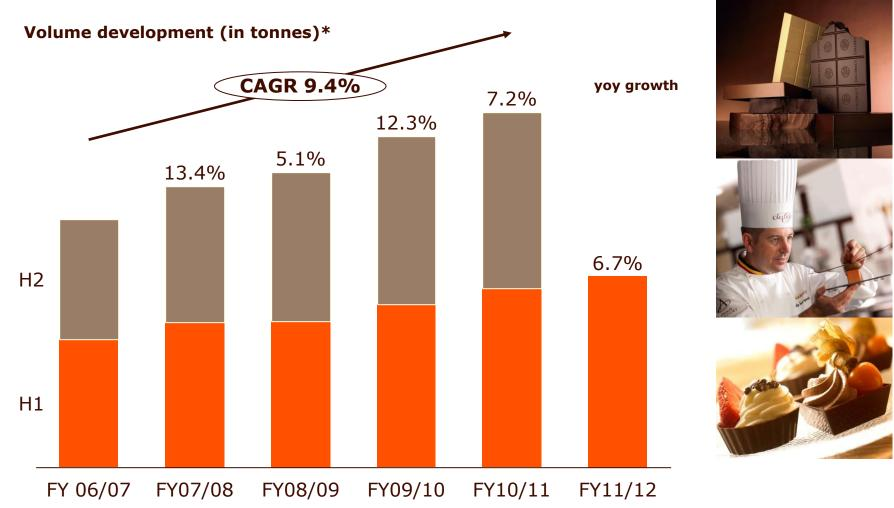
Balance Sheet



Solid balance sheet with strong ratios

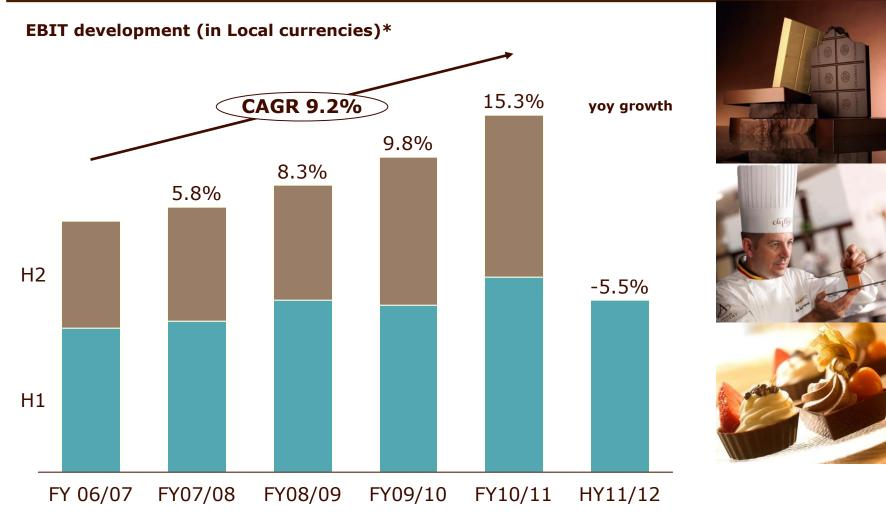
	Change in %	Feb 12	Feb 11
Total Assets [CHF m]	-2.6%	3'875.7	3'979.1
Net Working Capital [CHF m]	-0.9%	1'045.1	1'054.1
Non-Current Assets [CHF m]	-3.9%	1'353.1	1'408.4
Net Debt [CHF m]	1.0%	965.5	956.2
Shareholders' Equity [CHF m]	-2.8%	1'301.0	1'338.9
Debt/Equity ratio		74.2%	71.4%
Solvency ratio		33.6%	33.6%
Net debt / EBITDA		2.4x	2.0x
Interest cover ratio		5.4x	6.5x
ROIC		14.0%	14.6%
ROE		18.5%	19.8%

Our performance in relation to our mid-term guidance



^{*} Excluding consumer business

Our performance in relation to our mid-term guidance



^{*} Excluding consumer business

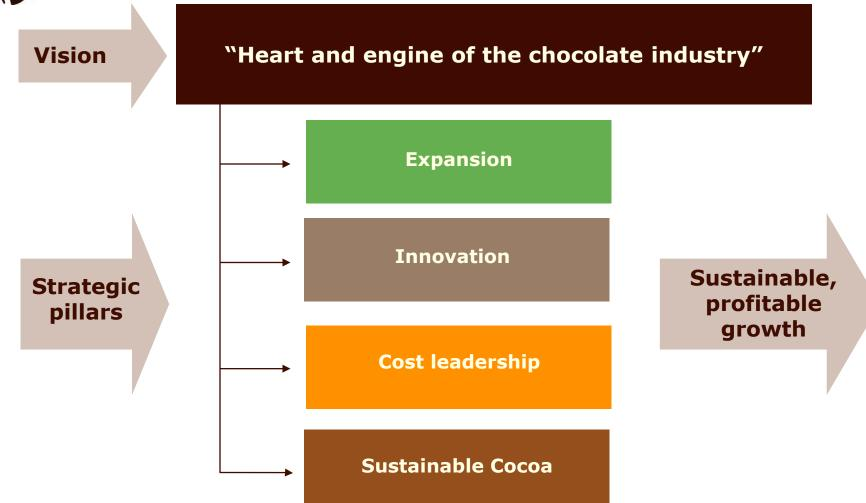
Agenda



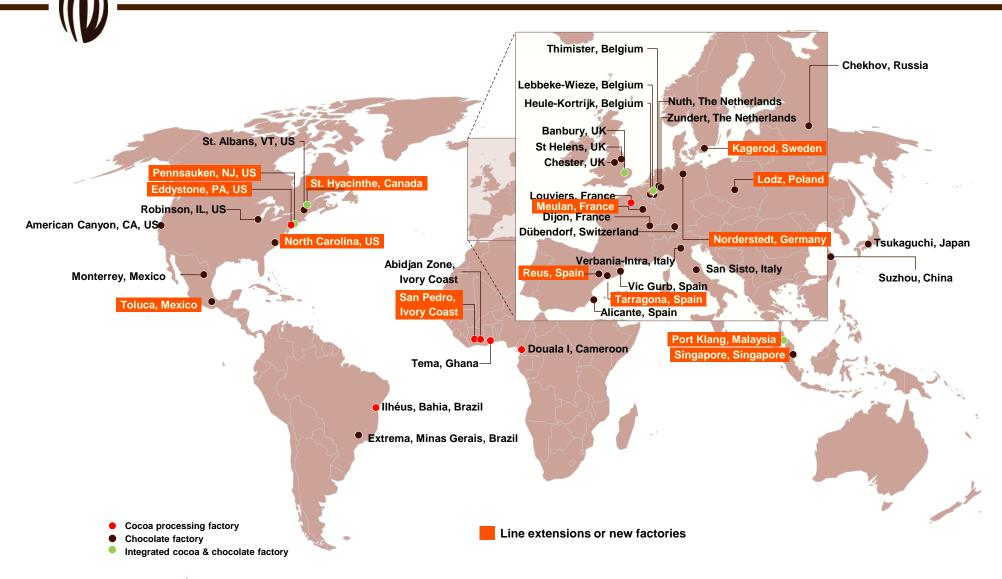
- ► Highlights HY 2011/12
- Financial and operational performance
- Strategy & Outlook
- Q & A

Our Strategy





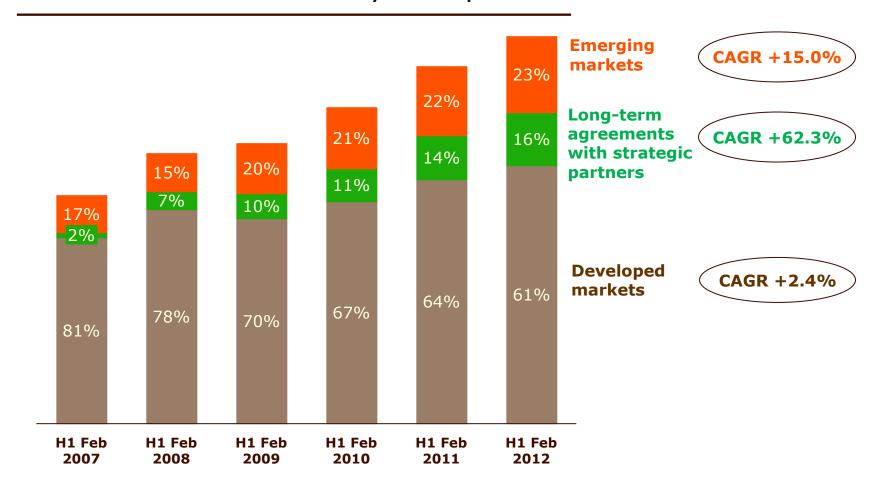
Expansion of our manufacturing footprint in the last 12 months





Growth driven by emerging markets and longterm agreements

% of total consolidated sales volume* - 5 year development



^{*} Excluding Consumer Business

2006-07

Outsourcing and Strategic Partner of choice









Nestlé (February 2007) Cadbury Schweppes (June 2007)

Hershey (April 2007)

Morinaga (September 2007)

2010-11



GMCR







Kraft Foods (September 2010)

Green Mountain Coffee Roasters (Oct 2010) Hershey Extension (May 2011)

Chocolates Turín (June 2011)

Baronie Group (July 2011)

2011-12



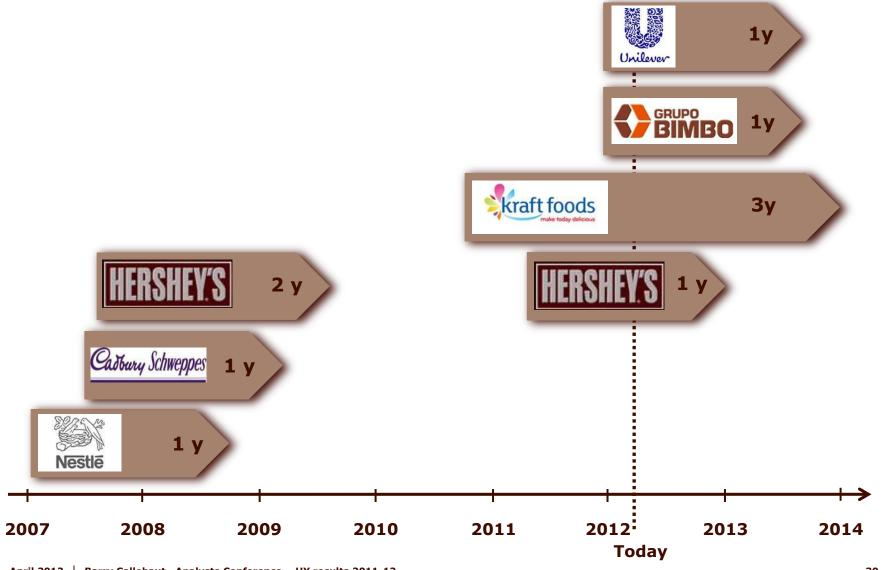
Bimbo (Jan 2012)



Unilever (Jan 2012)



Ramp-up phases of recent long-term strategic agreements/outsourcing deals



Accelerating Gourmet business

Sharpen focus on global brands



"Growing Great Chocolate" 360 Campaign



Press release & internal launch







Ambassador testimonials & recipes

Calletize your advertising





CALLEBAUT


Accelerating Gourmet business

Sharpen focus on global brands



- Upgrade core pack with new Callebaut design
- Next Generation recloseable pack













- Build Cacao Barry premium distinctive brand image
- Reinforce the Cacao Barry core range with new White Chocolate Zéphyr™

Accelerating Gourmet business

Growth through acquisitions / adjacencies



La Morella Nuts

- Specialist in producing a variety of high quality nut-based ingredients
- Planned launches as of May 2012:
 - 8 new products under the Cacao Barry[®] brand
 - 10 new products under the Callebaut® brand
 - 50+ La Morella Nut products



- Leader in chocolate decorations products in the U.S.
- Addition to our existing Center of Excellence for chocolate decorations in Zundert (NL); new, additional foothold in the U.S.









Innovation: Developed by Barry Callebaut

Award winning products and initiatives



- Innovation Award for Terra Cacao™ (FiE Nov 2011)
 - Most innovative Food Ingredient Award
 - Confectionery Innovation of the year
 - Barry Callebaut's most successful specialties launch
- Innovation Award for Stevia chocolate (ISM Jan 2012)
 - Belgium-based customer Cavalier

- Cocoa Industry Award (Nov 2011)
 - Joint agronomy research program with KLK Selborne Estate in Malaysia
 - Best plantation in Malaysia; given by Malaysian Cocoa Board





Cost Leadership

Project Spring

Objective: Streamline our internal processes to improve the overall service for our Customers and create

competitive cost advantage

Scope: Main focus areas in Western Europe

Customer Service

- Pricing
- Sales & Operations Planning
- Quality Assurance
- New Product Introduction
- Source to Pay
- Master Data Harmonisation



Spend: EUR 30 mn (CAPEX and OPEX) over 2 years

Process redesign

IT systems & solutions

Project Mgt related costs

Reorganization costs

Benefits: Increase our speed to the market and adjust our organisation for future growth

Potential annual savings of at least EUR 10 mn fully effective as of year 3

Sustainable Cocoa



Cocoa Horizons / Sourcing diversification

- Cocoa Horizons: CHF 40 Million to be invested in 10 years in origin countries; largest program in Barry Callebaut's history
 - Goals:
 - Increase cocoa farms productivity
 - Increase amount of certified cocoa
 - Improve livelihoods in cocoa communities



- Farmer Practices
- Farmer Health
- Farmer Education
 - Establish a Center of Excellence and Farmer Academies
- JV with PT Comextra Majora
 - New cocoa processing factory in Indonesia (sourcing diversification)
 - Helps to satisfy the increasing demand for cocoa products in the fast-growing Asia-Pacific region





Other initiatives



International Conference: Chocovision

A platform for informed discussion, discourse and debate for 200 senior business leaders and stakeholders in the cocoa, chocolate and retail industry, organized by Barry Callebaut



Strategy



Sustainability



Success



Outlook



Confident to reach our mid-term financial targets

▶ Four-year average growth targets for 2009/10 -2012/13

Volumes: 6-8%

EBIT: at least in line with volume growth

^{*} Our view for the 2009-2013 period reflects current economic forecasts for the markets we operate in as well as internal developments and their assumed impact on our performance, barring any major unforeseen events and based on local currencies.

Agenda



- ► Highlights HY 2011/12
- Financial and operational performance
- Strategy & Outlook
- Q & A

Summary



- Outpacing the market, significantly investing in future growth
 - ▶ Volume up +6.7%
 - ▶ EBIT decrease by 5.7%
 - Net profit for the period CHF 121.8 mn
- Significant investments in future growth along our strategic pillars
 - Investments in structures
 - Ramp-up of outsourcing deals
 - Investments in Gourmet
 - Factory expansions
 - Investments in our new pillar Sustainable Cocoa
- Committed to achieve our financial guidance





